

Features

- Single and multi stage protection

 primary or combination
 primary/secondary
 protectors
- Single pair and 10 pair protectors
- Simple installation into Krone-LSA[®] disconnect block
- L-L & L-G protection

 for comprehensive protection
- HSP High Speed Protectors support 8Mbit/s digital and 12MHz analog networks



Subscriber Line / High Speed Data Line Protection

The Subscriber Line Protector (SLP) and High Speed Protector (HSP) are designed for the protection of telecommunication and data circuits that terminate on 10 pair Krone-LSA plus disconnect blocks. The DIN rail mount Data Line Termination (DLT) screw terminal block allows these protectors to be used in applications where disconnect blocks are not fitted.

The SLP1 K2 is a single pair protector, suited to protection of traditional voice circuits. The SLP10K1F is a 10 pair protector for voice and high speed data circuits.

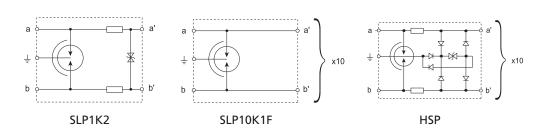
The HSP series feature multiple protection stages providing enhanced protection. The K12, 36 and 72 are low voltage units suited to industrial/signalling applications. The K230 is suited to protection of sensitive voice and high speed data circuits.



DLT (#702721) available where screw terminal connections are required (2.5 mm²)

Model	HSP10K12	HSP10K36	HSP10K72	HSP10K230	SLP10K1F	SLP1K2*	
Item Number for Europe	700815	700805	700850	700860	701540		
Max Cont. Operating	13 VDC	40 VDC	65 VDC	190 VDC			
Voltage, U _c							
Max Discharge Current,	20 kA 8/20 µs (L+L)-E						
I _{max}							
Technology	Multi stage		Single stage	Multi stage			
Connection	Krone LSA Plus termination system						
Frequency	12 MHz; 8 Mbits 3 MHz; 2 Mbits						
Dimensions H x D x W:	35 x 21 x 12	35 x 21 x 10					
mm (in)	(1.36 x 0.83 x 4.92) (1.38 x 0.83 x 0.37						
Max Line Current, IL	150 mA			1,000 mA	120 mA		
Temperature	-20°C to 60°C (-4°F to 140°F)						
Impedance Balance	<55 dB <48 dI					dB	
Insertion Loss	<0.40 dB <0.75 dB						
Return Loss	<20 dB <22 dB						
Loop Resistance	16.4 Ω	16.4 Ω	6.6 Ω	6.6 Ω	0.2 Ω	20.0 Ω	
Humidity	0 % RH to 9	0 % RH					
Approvals	C-Tick, CE			A-Tick, C-Tick, CE			

*Ground bar accessory, (P/N SLP-EB), required per 10 pair Krone-LSA block when using SLP1K2 protector.



Krone-LSA is a registered trademark of Krone GmbH.

WARNING

ERICO products shall be installed and used only as indicated in ERICO's product instruction sheets and training materials. Instruction sheets are available at www.erico.com and from your ERICO customer service representative. Improper installation, misuse, misapplication or other failure to completely follow ERICO's instructions and warnings may cause product malfunction, property damage, serious bodily injury and death.

Copyright @2009 ERICO International Corporation. All rights reserved. CADDY, CADWELD, CRITEC, ERICO, ERIFLEX, ERITECH, and LENTON are registered trademarks of ERICO International Corporation.

www.erico.com







Features

- RJ11 sockets

 simple plug-in connection for 4 or 6 position RJ plugs
- 6.5" patch cord included – no additional cables required
- SLP RJ11 is UL[®] 497A Listed
- L-L & L-G protection – for comprehensive protection
- Automatic overcurrent protection

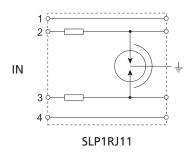
RJ11 Telephone Line Protection

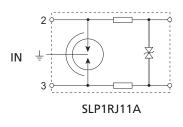
The SLP1 RJ11 series of surge suppressors are designed to provide protection to telecommunication equipment connecting via RJ11 plugs. Designed for traditional (2 wire) telephone circuits, the product is also compatible with modems and ADSL circuits.

The SLP1 RJ11 is a UL Listed secondary protector intended for use in facilities where primary protective devices have been installed at the service entrance. The SLP1 RJ11A is a high-energy multistage primary protector intended for non UL applications where higher surge ratings are required.



Model	SLP1RJ11	SLP1RJ11A	
Max Cont. Operating Voltage, U _c	<280 V		
Max Discharge Current, I _{max}	500 A 8/20 µs	20 kA 8/20 µs	
Dimensions H x D x W: mm (in)	38 x 28 x 76 (1.50 x 1.10 x 2.99)		
Weight: g (lbs)	50 (0.11)		
Connection	150 mm (6") 0.8 mm ² (#18AWG) with earth 4 mm ring lug		
	165 mm (6.5") patch cord included		
	6 position RJ, 2 pins protected		
Mounting	Adhesive backing		
Approvals	UL®	A-Tick	
Voltage Protection Level, Up	110 V T-R		
	500 V @ 125 A (T+R)-G		
Max Line Current, IL	160 mA	120 mA	
Temperature	-40°C to 65°C (-40°F to 149°F)		





UL is a registered trademark of Underwriters Laboratories, Inc.

WARNING

ERICO products shall be installed and used only as indicated in ERICO's product instruction sheets and training materials. Instruction sheets are available at www.erico.com and from your ERICO customer service representative. Improper installation, misuse, misapplication or other failure to completely follow ERICO's instructions and warnings may cause product malfunction, property damage, serious bodily injury and death.

Copyright ©2009 ERICO International Corporation. All rights reserved. CADDY, CADWELD, CRITEC, ERICO, ERIFLEX, ERITECH, and LENTON are registered trademarks of ERICO International Corporation.

www.erico.com

