

Features

- Transient Discriminating (TD) Technology provides increased service life
- Primary protection - suitable for high exposure sites and point-ofentry protection applications
- TDS-MT configurable to L-L, L-N, L-G or N-G protection
- TDS-MTU provides simultaneous L-N, L-G & N-G protection
- Small foot print effective use of real estate
- 5 segment electronic status indication – displays percentage of capacity remaining
- CE, UL® 1449 **Edition 3 Listed**

TDS MT

Transient Discriminating MOVTEC

The TDS-MOVTEC family of surge diverters offers economical and reliable protection from voltage transients in even the most strenuous applications.

The small footprint provides integrators and OEMs with an effective use of real estate when installing within panels and equipment.

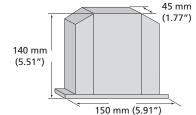
Transient Discriminating (TD) Technology, which meets the safety standards of UL® 1449 Edition 3, provides a superior life by eliminating the common temporary over-voltage failure mode of most SPDs. TD Technology is essential for any site where abnormal over-voltages can occur or where the possible catastrophic failure of traditional technologies can not be

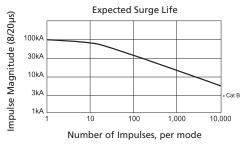
Alarm contacts are provided which may be used to shut down the system or to activate an external warning if the internal surge material is below

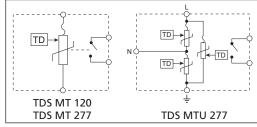


Model	TDSMT120	TDSMT277	TDSMTU277	
Nominal Voltage, U _n	110-120 V	230-277 V	230-277 V	
System Compatibility	TN-C, TN-S, TN-C-S, IT, TT			
Max Cont. Operating Voltage, Uc	170 VAC	400 VAC		
Stand-off Voltage	240 V	480 V		
Frequency	50/60 Hz			
Operating Current @ U _n	25 mA			
Aggregate Surge Rating	200 kA 8/20 μs		See table	
Max Discharge Current, I _{max}	100 kA 8/20 μs	See table		
Nominal Discharge Current, In	80 kA 8/20 μs			
Impulse Current, I _{imp}	20 kA 10/350 μs			
Protection Modes	Single mode (L-L, L-N, L-G or N-G)		L-G, L-N, N-G	
Technology	MOV/Silicon, TD Technology			
Voltage Protection Level, Up	760 V @ 20 kA	980 V @ 20 kA	See table	
	480 V @ 3 kA	750 V @ 3 kA		
	330 V @ 500 A	700 V @ 500 A		
Status	5 segment LED bar graph per phase, Normally Open Contact			
Dimensions H x D x W: mm (in)	140 x 45 x 150 (5.51 x 1.77 x 5.91)			
Weight: kg (lbs)	0.6 (1.32)			
Enclosure	UL94V-0 thermoplastic			
Connection	≤16 mm² (#6AWG) connecting to M6 bolt			
Back-up Overcurrent Protection	100 A			
Temperature	-35°C to 55°C (-31°F to 131°F)			
Humidity	0 % to 90 %			
Approvals	AS3260, C-Tick, IEC® 950, UL® 1449 Ed. 3 Recognized Component Type 2			
Surge Rated to Meet	ANSI®/IEEE® C62.41.2 Cat A,		ANSI®/IEEE® C62.41.2 Cat A,	
	ANSI®/IEEE® C62.41.2 Scenario II, Exposure 3, Cat B, Cat C			
	100 kA 8/20 μs, 10 kA 10/350 μs			
	UL® 1449 Ed. 3 In 20 kA mode			

	L-N	L-G	N-G
Aggregate Surge Rating	80 kA		40 kA 8/20 µs
Max. Discharge Current, I _{max}	40 kA	40 kA	20 kA 8/20 µs
Voltage Protection Level, Up			
@500 A 8/20 μs (UL SVR)	700 V	700 V	600 V
@Cat B3, 3 kA 8/20 μs	<750 V	<870 V	<850 V
@20 kA 8/20 μs	<1200 V	<1290 V	<1200 V







ANSI is a registered trademark of the American National Standards Institute. IEC is a registered trademark of the International Electrotechnical Commission. IEEE is a registered trademark of the Institute of Electrical and Electronics Engineers, Incorporated. UL is a registered trademark of Underwriters Laboratories, Inc.

ERICO products shall be installed and used only as indicated in ERICO's product instruction sheets and training materials. Instruction sheets are available at www.erico.com and from your ERICO customer service representative. Improper installation, misuse, misapplication or other failure to completely follow ERICO's instructions and warnings may cause product malfunction, property damage, serious bodily injury and death.

Copyright ©2009 ERICO International Corporation. All rights reserved.
CADDY, CADWELD, CRITEC, ERICO, ERIFLEX, ERITECH, and LENTON are registered trademarks of ERICO International Corporation.







Features

- Primary protection

 suitable for high
 exposure sites and
 point-of-entry
 facility protection
- Modular design

 allows easy
 replacement of
 surge modules
- 5 segment electronic status indication – displays percentage of capacity remaining
- Lug connection

 allows Kelvin
 (in and out)
 connection of
 large cables
- Transient
 Discriminating
 (TD) Technology –
 provides increased
 service life

TDS MPM

Transient Discriminating MOVTEC Protection Module

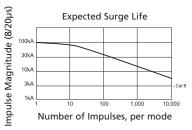
The Transient Discriminating MOVTEC Protection Module (TDS-MPM) integrates three TDS-MOVTEC units into one enclosure to simplify three phase protection applications.

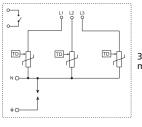
The TDS-MPM is ideal for primary pointof-entry protection applications where it is connected to the main service panel.

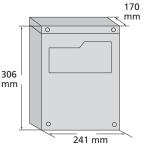


Model	TDSMPM277	
Nominal System Voltage, Un	240/415 V & 277/480 V	
Distribution System	3Ph Y 4W+G	
System Compatibility	TN-C, TN-S, TN-C-S, TT	
Max Cont. Operating Voltage, U _c	400/692 V AC	
Stand-off Voltage	440 V N-PE; 480/831 V L-N	
Frequency	50/60 Hz	
Operating Current @ U _n	25 mA	
Aggregate Surge Rating	200 kA 8/20 μs (L-N)	
Max Discharge Current, I _{max}	100 kA 8/20 μs L-N (NEMA®-LS1)	
	130 kA 8/20 μs N-PE (NEMA-LS1)	
Nominal Discharge Current, In	80 kA 8/20 μs	
Impulse Current, I _{imp}	20 kA 10/350 μs L-N; 50 kA 10/350 μs L-PE	
Protection Modes	All modes protected	
Technology	TD Technology and MOV/Silicon L-N	
	Triggered Spark Gap N-PE	
Status	(#16 AWG) connecting wire	
	5 segment LED bar graph per phase	
	Normally open contact, 250 V~/10 A, ≤1.5mm ²	
Dimensions H x D x W: mm (in)	306 x 170 x 241 (12.05 x 6.69 x 9.49)	
Weight: kg (lbs)	5 (11)	
Enclosure	Metal, IP33 (NEMA-2)	
Connection	≤16 mm² (#6AWG) connecting to M6 bolt	
Mounting	Wall mount	
Back-up Overcurrent Protection	100 A	
Temperature	-35°C to 55°C (-31°F to 131°F)	
Humidity	0 % to 90 %	
Approvals	AS3260, C-Tick, IEC® 950	
Surge Rated to Meet	ANSI®/IEEE® C62.41.2 Cat A, Cat B, Cat C	

Voltage Protection Level, Up	L-N	N-PE
@Cat B3, 3 kA 8/20 µs	<750 V	<1.5 kV
@20 kA 8/20 μs	<980 V	<2.3 kV







ANSI is a registered trademark of the American National Standards Institute. IEC is a registered trademark of the International Electrotechnical Commission. IEEE is a registered trademark of the Institute of Electrical and Electronics Engineers, Incorporated. NEMA is a registered trademark of the National Electrical Manufacturers Association. UL is a registered trademark of Underwriters Laboratories, Inc.

WARNING

ERICO products shall be installed and used only as indicated in ERICO's product instruction sheets and training materials. Instruction sheets are available at www.erico.com and from your ERICO customer service representative. Improper installation, misuse, misapplication or other failure to completely follow ERICO's instructions and warnings may cause product malfunction, property damage, serious bodily injury and death.

Copyright ©2009 ERICO International Corporation. All rights reserved.

CADDY, CADWELD, CRITEC, ERICO, ERIFLEX, ERITECH, and LENTON are registered trademarks of ERICO International Corporation



