

ERITECH[®] Isolated Downconductor

Isolated Lightning Protection Using IEC 62305 Separation Distances







Traditionally structures have been protected by the use of air terminals (Franklin Lightning Rods) and a network of downconductors connecting to an integrated grounding system. However the modern building often contains roof top mounted heating/cooling systems and an array of communication antenna. The traditional building lightning protection techniques are not well suited to protection of these modern roof top devices. With the possibilities of very large currents being conducted by the lighting protection system, the close proximity of this electrical and electronic equipment is of concern. The bonded equipment frames, masts and cable sheaths can form part of the lightning discharge path, and damage can result.



Typical rooftop telecommunications equipment

Thankfully the IEC Lightning Protection Standards provide two approaches to protection, the traditional bonding of metallic items in order to minimize potential differences, or the use of an isolated system where the lightning protection system is insulated from the structure/equipment. Generally insulated brackets are used to hold the air terminals and downconductors 300-1000 mm off the structure. While offering a technical advantage the appearance, complexity and cost of such solutions limits their use. For the telecommunication industry mounting a second taller mast to protect the first is not a practical solution.





ERICO[®], with its 25 years of experience in the development of a diverse range of lightning protection solutions, now solves this problem with the ERITECH[®] Isolated

Downconductor. By applying a high performance insulation around the downconductor, the same isolation as 1000 mm of air separation can be provided. The advantage is that this downconductor can be mounted directly on the mast or structure to be protected – without electrification!



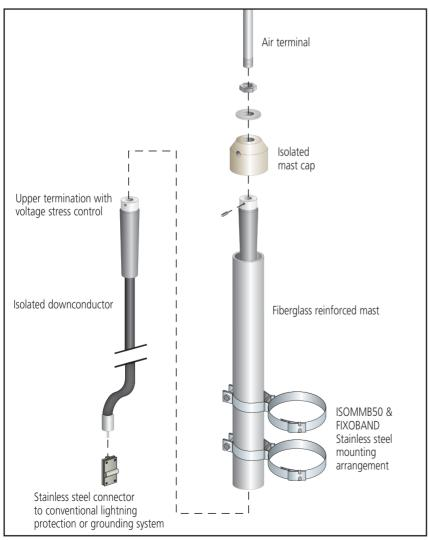
Illustrators representation of installed ERITECH Isolated Downconductor system

ERITECH® ISOLATED DOWNCONDUCTOR

Since ERICO[®] offered its first isolated downconductor, thousands of buildings have proven this concept. The pioneering use of semi-conductive external outer sheath to bond to the structure and control cable break down was a key to success. The original implementation (ERITECH[®] ERICORE) was a screened cable version designed for low impedance, this allowed the use of very long cable lengths. The latest ERITECH[®] Isolated Downconductor customizes this development by offering a lower cost cable targeted at the typical shorter installation requirements of the telecommunication industry. The cable is designed, tested and applied to meet the requirements of IEC 62305 lightning protection standards.



ERITECH Isolated Downconductor low cost cable



ERITECH Isolated Downconductor

What is the ERITECH Isolated Downconductor system?

The ERITECH isolated system provides a traditional air terminal fitted to an isolated fiberglass reinforced plastic (FRP) mast. The isolated downconductor internally connects to the air terminal inside the FRP. The FRP mast has natural isolation properties, high strength for windy sites and low weight to minimize mast loading.



ERITECH Isolated System

Design and Application

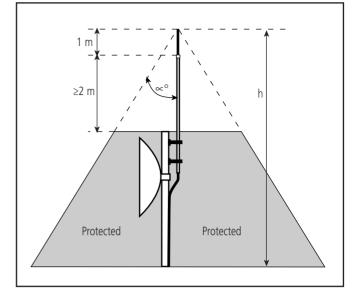
Implementation of the ERITECH® Isolated Downconductor system is based on two sections of the IEC 62305-3 standard (Protection Against Lightning – Part 3: Physical damage to structures and life hazard). For correct installation the system must be designed and installed in accordance with these requirements:

Step 1) Determine the required height of the air terminal to provide protection according to IEC 62305 Protection Angle Method (PAM)

The required lightning protection level can be determined by IEC 62035-2 Risk Assessment, or simply using LPL I for maximum protection.

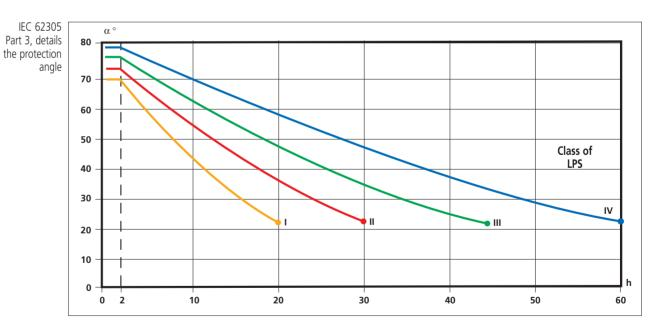
Using this information the designer should determine the required minimum height of the air terminal tip above the top of mast/items to be protected. (Note: ERITECH Isolated Downconductor mast requires a minimum clearance distance of 2 m).

Step 2) Determine the length of downconductor and selected lightning protection level so the separation distance (IEC 62305-3 Section 6.3) does not exceed 1000 mm. (Refer to **page 5**)



Protected angle

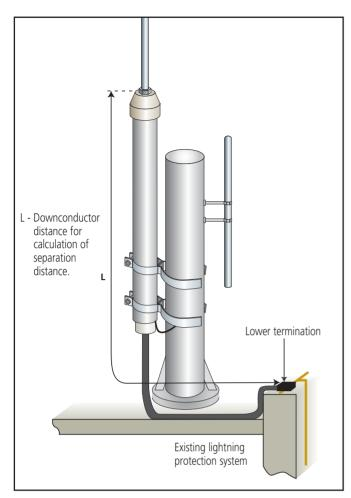
Step 3) Meet ERICO's mounting and installation requirements and interconnect to a standard compliant grounding or lightning protection system.



Lightning Protection Level (Class of LPS)	Peak Current (10/350 μs)	Probability of Exceedance
	200 kA	≤ 1 %
П	150 kA	≤ 3 %
III	100 kA	≤ 9 %
IV	100 kA	≤ 16 %



IEC 62305 Electrical Insulation and Separation Distance



Illustrators representation of a strike

Equipment and structures can be protected by isolation, provided that the distance between the air terminal (or downconductor) and items to be protected are separated by a separation distance greater than:

$$S = k_i \frac{k_c}{k_m} I$$

IEC 62305-3 Section 6.3, equation 4

Where:

- k, depends upon the selected class of LPS
- k_c depends upon the lightning current flowing on the downconductors ($k_c = 1$ for a single downconductor)
- k_m depends upon the electrical insulation material ($k_m = 1$ for air)
- I is the length, in meters, along the downconductor (from nearest equipotential bonding point, i.e. normally from lower termination), to the point where the separation distance is being considered.

Class of LPS (LPL Lightning Protection Level)	K _i
1	0.08
П	0.06
III	0.04
IV	0.04

The ISODC Isolated Downconductor has an equivalent separation distance of 1000 mm of air. Therefore simplifying the above equation, the table provides the maximum length for a single downconductor where the lower termination is equipotentially bonded to the structure.

Class of LPS (Lightning Protection Level)	Maximum Isolated Downconductor Length
	12.5 m
II	16.6 m
III	25 m
IV	25 m

Maximum Isolated Downconductor length for single equipotential bonded cable

Where the lower termination is not equipotentially bonded to the structure, such as when connected to an isolated ring system, then distance must be measured to the nearest LPS-structural equipotential point. Contact ERICO[®] for assistance.

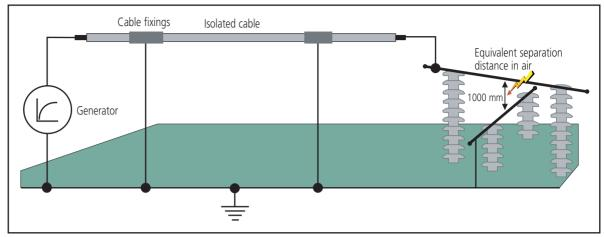


If the maximum cable limitations above can not be adhered to, then it is possible to use two parallel downconductors. The ISODUAL adapter allows a second isolated downconductor to be connected to the air terminal. The second ISODC Downconductor is mounted externally to the Isolated Mast and fixed with UV stable non conductive cable ties.

ISODUAL Dual Coupling



TESTING & CERTIFICATION



The isolated lightning protection detailed in IEC 62305 for the

(Additional distance factors are given for concrete and brick

the cable is greater than the air gap distance.

protection of structures and equipment is based on ensuring adequate air separation is provided of a bare downconductor from the object to be protected. This distance is known as the "separation distance"

The ERITECH® Isolated Downconductor has been successfully tested by an independent laboratory using the industry accepted "Zischank" method*. Here a length of cable is tested with voltage impulses in comparison to an air gap. If the parallel air gap breaks down repeatedly before the cable, then the equivalent safety distance of

Test lab setup for determining equivalent separation distance

separation).



ERITECH Isolated Downconductor being tested

All ERITECH Isolated Downconductor system components meet the requirements of IEC 62305 series and appropriate products are tested in compliance with EN 50164-1 and EN 50164-2.



Telecommunication tower

1 Fachhochschule Kiel, University of Applied Sciences Institute of Electrical Power Engineering High Voltage Technology and EMC					
Test Report B-07-19-ERI-005e					
Investigation of the separation distance of an isolated down-conductor					
Fachhochschule Kiel University of Applied Sciences Kiel Laboratory of High Voltage Technology and F Grenzstraße 5 D-24149 Kiel Phone: + 49-431-210-4060 Fax: : + 49-431-210-4070	EMC				
Prof. DrIng. Klaus Scheibe, Kiel, 06. February 2007 DiplIng. Eberhard Lehmann, Kiel, 06. February 200)7				

The ERITECH Isolated Downconductor test reports

* W. Zischank "Insulators for isolated or partially isolated lightning protection system to verify safety distances" 23rd International Conference on Lightning Protection (ICLP), Firenze (1996), S 513-518.



ERITECH® ISOLATED DOWNCONDUCTOR



AIR TERMINAL

AAR0515 (#710020) 500 mm 0.25 kg AAR1015 (#711070) 1000 mm 0.53kg

Aluminum air terminal, 16 mm diameter.



CABLE TIE

CABTIE-SS (#701420) Stainless Steel Cable Tie 0.05 kg

520 mm stainless steel cable tie for securing downconductor.



ISOLATED MAST CAP

ISOCAP50 (#702086) 0.1 kg


Fits to top of ISOFRP3M mast for mounting of air terminal.



MULTIPURPOSE CLAMP

CCS-308 (#545170) Stainless Steel Clamp 0.15 kg

For connection of lower termination to 25x3 mm, 30x2 mm or 8-10 mm diameter lightning protection or grounding systems.



ISOLATED MAST ISOFRP3M (#702087) 4.2 kg

3 m fiber glass mast, 50 mm diameter.



LIGHTNING EVENT COUNTER

LEC-IV (#702050) Lightning Event Counter 2.0 kg

Installed upon downconductor to record number of lightning strikes.



ISOLATED MAST BRACKET ISOMMB50 (#702088) 0.4 kg

For mounting ISOFRP3M. Use 20 mm stainless steel Fixoband to allow mounting on virtually any mast type/diameter.



MAST BRACKET

ALOF-1-GS (#702175) 1.5 kg Galvanized mast bracket providing 190 mm offset.

ACF-2-GS (#103100) 2.1 kg Galvanized x mast bracket



ISOLATED DOWNCONDUCTOR ISODC 0.58 kg/m


Supplied with factory upper termination fitted and materials for customer lower termination. Order required length in meters.



DUAL DOWNCONDUCTOR ADAPTOR

ISODUAL (#702094) 0.2 kg

For connecting second parallel ISODC for increased safety distance.



CABLE SADDLE AND SCREWS

2HPS (#400680) Saddle 0.02 kg

CONSAD/FX (#701410) Screw 0.01kg

Galvanized steel cable saddle and stainless steel screws for securing ISODC.

ERICO* offer a large range of products for lightning and grounding applications. Please contact us should you require additional materials.



42014 (#591290) FEI20 (#591230) Fixoband Tool Stainless Steel Strap 1.8 kg 20 mm 0.1 kg





CEI20 (#591080) Stainless Steel Buckle 0.01 kg

Strapping materials and tools for installation of mast mounting bracket ISOMMB50.







www.erico.com



AUSTRALIA Phone +61-2-9751-8500 Fax +61-2-9475-5334



BELGIUM Phone +0800-757-48 Fax +0800-757-60



BRAZIL Phone +55-11-3623-4333 Fax +55-11-3621-4066



CANADA Phone +1-800-677-9089 Fax +1-800-677-8131



CHILE Phone +56-2-370-2908 Fax +56-2-370-2914



CHINA Phone +86-21-3430-4878 Fax +86-21-5831-8177



DENMARK Phone +808-89-373 Fax +808-89-372



FRANCE Phone +33-4-77-365-656 Fax +33-4-77-553-789



GERMANY Phone +0-800-189-0272 Fax +0-800-189-0274



HONG KONG Phone +852-2764-8808 Fax +852-2764-4486



Phone +068-00-165-38 Fax +31-13-583-5499



INDONESIA Phone +62-21-575-0941 Fax +62-21-575-0942



ITALY Phone +39-02-8474-2250 Fax +39-02-8474-2251



MEXICO Phone +52-55-5260-5991 Fax +52-55-5260-3310



NETHERLANDS Phone +31-13-583-5400 Fax +31-13-583-5499



NORVVAY Phone +800-100-73 Fax +800-100-66



POLAND Phone +48-71-374-4022 Fax +48-71-374-4043



SINGAPORE Phone +65-6-268-3433 Fax +65-6-268-1389



SPAIN Phone +34-93-467-7726 Fax +34-93-467-7725



SWEDEN Phone +0207-909-08 Fax +0207-989-64



SWITZERLAND Phone +0800-558-697 Fax +0800-559-615



THAILAND Phone +66-2-267-5776 Fax +66-2-636-6988



UNITED ARAB EMIRATES Phone +971-4-881-7250 Fax +971-4-881-7270



Phone +0808-2344-670 Fax +0808-2344-676



UNITED STATES Phone +1-440-248-0100 Fax +1-440-248-0723

